## HIGH TORQUE-TO-WEIGHT RATIO | LIGHT-WEIGHT AND LOW-INERTIA | HIGHLY EFFICIENT RING ARCHITECTURE | ZERO COGGING FOR PRECISION MOVEMENT | SCALABLE IN SIZE AND POWER

# **Data Sheet Model Number:**

# LSI 51-25

ThinGap's LS Line includes numerous high performance brushless permanent magnet motors. The LS line targets lower speed, high precision applications such as gimbals, optics, and precision robotics. The highest torque density with high power capability and low thermal resistance.

Motor	Parameter	Table
-------	-----------	-------

wotor Parameter Table		
Continuous Parameters	Units	Value
Continuous Torque @ Max Speed	N-m	0.35
Max Continuous Speed	RPM	3300
Max Continuous Power	W	123.0
Required Motor Voltage @ Max Speed	V <sub>pkl-l</sub>	24
Max Continuous Phase Current @ Max Speed	A <sub>RMS</sub>	5.40
Peak Parameters@Max Speed	Units	Value
Peak Torque (1 sec)*	N-m	1.77
Peak Phase Current (1 sec)	A <sub>RMS</sub>	26.50
Peak Power (1 sec)*	W	612
Motor Constants	Units	Value
Voltage Constant (I-I)	V <sub>pkl-I</sub> /rad/s	0.056
Voltage Constant (I-I)	V <sub>pkl-l</sub> /kRPM	5.893
Torque Constant	N-m/A <sub>RMS</sub>	0.069
Motor Constant	N-m/√W	0.073
Electrical Parameters	Units	Value
Terminal Resistance @ 20°C	Ω	0.601
Terminal Resistance @ Max Temperature	Ω	0.844
Terminal Inductance	μH	22.1 ± 20%
Number of Magnetic Poles	ea	18
Electrical Frequency @ Max Speed	Hz	495
Mechanical Parameters	Units	Value
Rotor Inertia	kg-m <sup>2</sup>	3.680E-05
Outer Diameter	mm	51
Through Hole Diameter	mm	30.0
Axial Height	mm	25.0
Rotor Mass	kg	0.105
Stator Mass	kg	0.072
Part Set Mass	kg	0.177
Temperature Parameters	Units	Value
Max Stator Temperature	°C	130
Max Rotor Temperature	°C	85
Thermal Resistance	°C/W	2.98

All motor parameters calculated assuming 20° C ambient temperature and the motor kit not being installed into a housing. Thermal resistance can drop by 30% when mounted.

\*Includes temperature effects and losses from speed



ThinGap's LS Line of Brushless Motors For low speed, high precision applications such as gimbals, optics, and precision robotics. Highest torque density with high power capability. Available in sizes 25mm to 267mm.

### **Torque and Mechanical Speed:**

Continuous rated torque of up to 0.35 N-m and rated speed of up to 3300 RPM.

### Motor Controller Recommendation:

Standard 3-Phase Controller High frequency PWM recommended

## **Custom Variants Available Upon Request:**

Alternative winding design options Higher speed options High temperature option Two Phase Winding





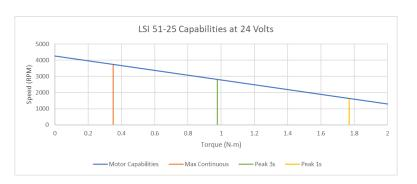


### Motor Data Sheet Model Number: LSI 51-25

ThinGap technology incorporates the latest electro-magnetic components where torgue limits, both continuous and peak, are determined by available cooling. The charts presented develop these limits based on natural convection from the lamination stack surface with forced convection on the coil surface due to rotation of the rotor. Mounting of the laminations stack to a heat sink will further improve maximum continuous torque capacity. Contact ThinGap for applicationspecific requirements.

ThinGap's frameless motor part set allows it to be completely integrated resulting in the highest ratio of torque-to-volume. In this configuration, the motor's rotor and stator can be housed within the customer's assembly utilizing a common shaft and bearing system, resulting in increased coupling efficiencies, smaller system size and lower weight. Note: stator and rotor assembly requires tooling due the high magnetic strength of ThinGap's rotor designs.

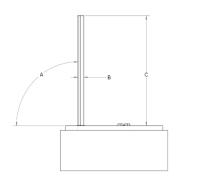
Basic Frame Sizes Available:				
Motor Model (mm)	Continuous Torque (N-m)			
LSI 39-10	0.033			
LSI 39-17	0.101			
LSI 39-39	0.279			
LSI 51-13	0.14			
LSI 59-13	0.18			
LSI 59-22	0.38			
LSI 75-12	0.29			
LSI 75-20	0.66			
LSI 75-30	1.04			
(Custom sizes also available.)				



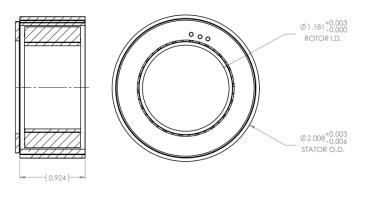
Example of Typical Use Speed-Torque Curve

Higher speeds possible and is dependent on the applied voltage. Top speed may be limited mechanically. Please consult factory if higher speeds are required.

## LSI 51-25 Mechanical Information



Lead Wire Configuration Table					
Configuration		Wire Exit Clearance "B"	Wire Length "C"		
Solder Pads	No Wires	No Wires	No Wires		
Axial	90°	0.30" x 0.10"	18"		
Radial Out	0°	0.30" x 0.10"	18"		
Radial In	180°	0.30" x 0.10"	18"		



General Mechanical Specifications All values should be considered nominal. Please consult factory for up-to-date mechanical drawing and ICD.

ThinGap is a leading designer and producer of US-made standard and custom motors and generators. In addition to the LS Line (presented above) for lower speed, high precision applications, the TG Line offers the highest power density motor design with high torque and inherent high-speed capability in sizes 25mm to 1 meter, and powers from mW to MW. ThinGap also develops custom and application-specific motors, such as carbon fiber-based designs and large clean output starter generators. ThinGap's high performance, zero cogging motors and generators are widely used in aerospace propulsion, hybrid power, space, medical and high-end industrial applications.

